

test point chip

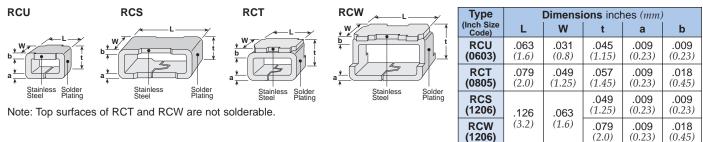




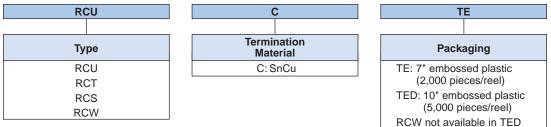
features

- Surface-mountable chip type test terminal
- Automatic mounting can be done by an ordinary chip mounter
- Inch size code 1206, 0805 and 0603 are available. (for size 1206, two kinds of the height 1.25mm and 2mm are provided.)
- Suitable for both flow and reflow solderings
- Since only the outside surface is solder-plated, the inside is structured unsolderable
- Products meet EU-RoHS requirements
- AEC-Q200 Tested

dimensions and construction



ordering information



For further information on packaging, please refer to Appendix A.

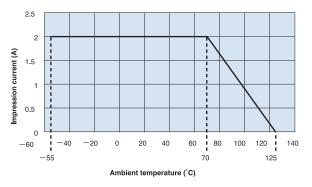
Specifications given herein may be changed at any time without prior notice. Please confirm technical specifications before you order and/or use.

11/04/24



environmental applications

Derating Curve



For terminals operated at an ambient temperature of 70°C or higher, the current shall be derated in accordance with the above derated curve.

applications and ratings

Part Designation	Rated Current	Standard Resistance	Rated Ambient Temperature	Operating Temperature Range
RCU	2 Amps	$50 \text{m}\Omega$ or less	+70°C	-55°C to +125°C
RCT				
RCS				
RCW				

environmental applications

Performance Characteristics

Requirement Real R		ent Real R	
Parameter	Limit	Typical	Test Method
Resistance		10mΩ Max. after the test	25°C
Resistance to Solder Heat	50mΩ Max.		$260^{\circ}C \pm 5^{\circ}C$, 10 seconds ± 1 second
Rapid Change of Temperature	after the test		-55°C (30 minutes) / +125°C (30 minutes), 100 cycles
High Temperature Exposure			+125°C, 240 hours

Specifications given herein may be changed at any time without prior notice. Please confirm technical specifications before you order and/or use. 11/04/24